

## THE Maple

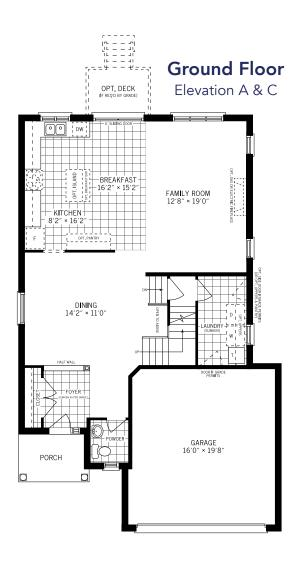


**2410 sq. ft.**WITH OPT. FINISHED BASEMENT: 3207 SQ. FT.

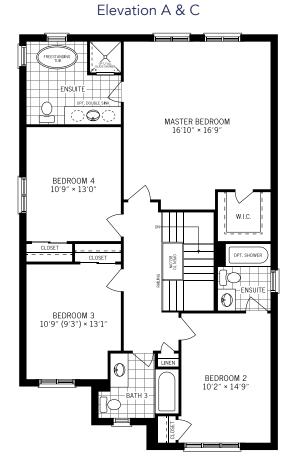


**2410 sq. ft.**WITH OPT. FINISHED BASEMENT: 3207 SQ. FT.



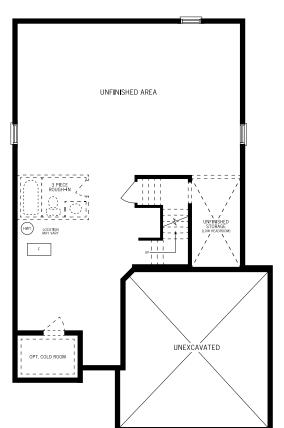


Second Floor



**Unfinished Basement** 

Elevation A & C



Opt. Finished Basement

Elevation A & C

